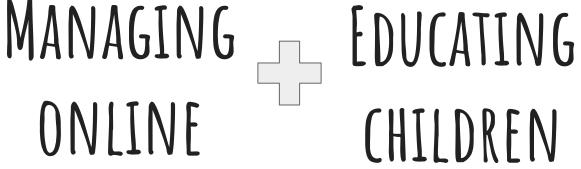


Dawley C of E Primary Academy
5th July 2022 with Richard Smith

# ONLINE





**Online Safety** 



LOTS OF PEOPLE LOVE ONLINE GAMES...



# ROBLOX - GUIDANCE TO MANAGE AND STAY SAFE



- Disable messages if there any concerns. Setting can be set to only talk to known friends.
- Set the parental controls moderate who chn talk to and which games
  they can play. To enable these, add your email address to your child's
  account through the security menu and create a pin to stop settings
  being altered. In the privacy menu apply moderation to in-game chat,
  personal messages, invites and more.
- Do foster and encourage creativity great place to start game design!

### ROBLOX - HOW TO...

#### Adding a PIN to your account

- Click the **Gear icon** in the upper right corner and click **Settings**
- Select **Security** in the menu on the left-hand side of the screen
- In the **Account PIN** section, press the **Toggle** button
- You will be asked to create and confirm the PIN
- When you're done, press Add

All account settings are protected by the account PIN, which will need to be entered in order to make any changes.

Creating a PIN requires a verified email address. You will be prompted to add and verify your email if the account does not have one.





Use the Roblox checklist to check privacy and safety settings.

Available in folder via QR link.



### Safety Tips For Parents

### BLOCK STRANGERS AND UNWANTED CONTACT

Despite the fact that private messages can no longer be sent in the game, strangers may still attempt to interact with your child. From the pease menu, players can block chat and friend requests from others in the game. This causes any profanities, small addresses and phone numbers to become automatically blocked, meaning it's harder for people you don't know to potentially contact your child.



#### LEARN FROM YOUTUBERS / TWITCH STREAMERS

There are a lot of Minecraft focused YouTubers and Twitch Streamers that offer a huge variety of fun, engaging content. Many of them focus on making videos specifically for younger audiences, which don't include bad language or anything scary. If you're unsure about the game, check out some of the biggest streamers and more importantly, ask who your children like. This will help you to understand what the game is about and also make sure that your children are watching age appropriate content enline.



Playing the game on Creative or Peaceful mode ensures that the experience is strictly safe. Peaceful mode allows children to explore with friends without having the survival element of normal Minecraft, while Creative mode allows imaginations to run wild with unlimited resources, encouraging creation of vast, personalised worlds. There really are no limits as to what can be accomplished and getting involved yourself can make it a great way to bond with your child and give you a long term project to complete with them.

#### MONITOR GAME TIME

Seing able to play on a wide variety of platforms can be beneficial however it can also make it more difficult to put the game down. Play time should be monitored and it's always a good idea to talk to your child if you feel they are spending too much time on the game or showing signs of addictive behaviour.



#### **CREATE A PRIVATE SERVER**

The best way to avoid unwanted strangers or griefers in a server is to simply create your own. Private servers do exactly what they say on the tin by offering a safe, secure place for children to play and create with their friends, free from outside interference. They (and your control who is allowed in the server and what kind of things they can do in it, making it the closest thing Missecraft offers to parental controls.

#### LEARN TO PLAY YOURSELF

Minecraft is an incredibly easy game to pick up and play. Furthermore, it doesn't require an expensive console or computer, with versions available for smartphones and tablets. Learning to play yourself and playing alongside your child is the best way to understand the game and will help to put your mind at ease in respect of what your child is viewing and who they may be interacting with.

#### CREATE SERVER WHITELISTS

Usernames you know to be safe, like your child's friends or relatives, can have their accounts whitelisted as safe. Essentially, this means that server moderators can create a community made up of people they know to be friendly and children will only be playing alongside people both they and you know, reducing any risk of contact with strangers or experiencing griefing.

### FURTHER SUPPORT AND RESOURCES: NATIONAL ONLINE SAFETY



### Hundreds of online safety guides

Instant access to all of our awardwinning guides, absolutely free, providing advice and guidance on the latests apps, games, platforms and devices.



#### Free parents course

Made up of four mini-courses, our online safety course for parents & carers focuses on how children from age 4 to 18 will use, engage with, and potentially be at risk by their online activity.



### Everything you need to know in one place

Favourite your chosen guides and training to make your interface bespoke to you.

### STAY UPDATED





Managing Social Media

### SOCIAL MEDIA











- Age restrictions......!
- Privacy settings
- Sharing information
- Block and report
- BEWARE of Live Streaming

## TikTok



### TIKTOK



- TikTok has an age rating of 13+
- A social media platform that lets you create, share and discover 60 second videos
- Music and effects can be used to enhance the videos
- Can browse other people's videos and interact with them.
- Strangers could message people
- Must aim to keep personal information and location private

### TIKTOK - STAYING SAFE











- View profile
- (d) Get coins
- Settings
- A English
- ? Feedback and help
- → Log out

#### Privacy

#### Discoverability

#### Private account

With a private account, only users you approve can follow you and watch your videos. Your existing followed won't be affected.

### TIKTOK - STAYING SAFE

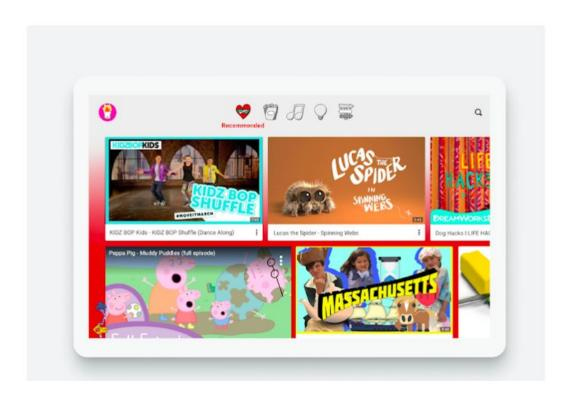


□4	Content preferences	>
5	Ads	>
9	Digital Wellbeing	>
ⓒ	Family Pairing	>
Ĥ	Accessibility	>
CACHE & CELLULAR DATA		
Û	Clear cache	14 M
$\odot$	Data Saver	>
SUPPORT		
0	Report a problem	>



Managing YouTube

### YOUTUBE - YOUNG CHILDREN SHOULD BE USING YOUTUBE KIDS





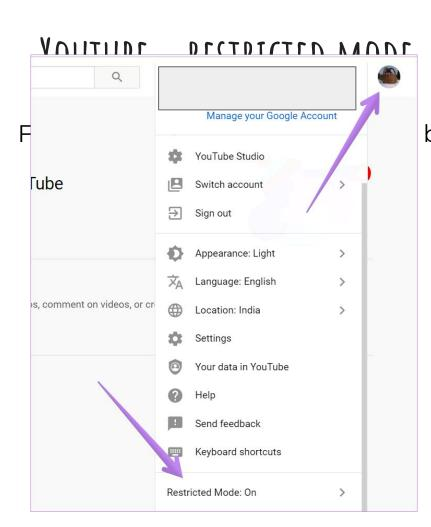
#### YouTube Kids

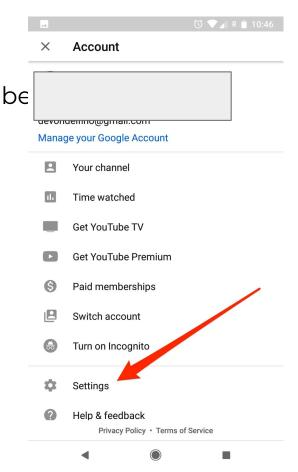
Make it fun for your child to discover new interests on their own, and simpler for you to guide their journey along the way.

Explore YouTube Kids 🖸

### YOUTUBE - 5 WAYS TO STAY SAFE

- 1) Setting up the family account on google families
- Turn on Safety Mode located at the bottom of the YouTube page (need to be logged in for it work!)
- 3) Subscribe to trusted channels keep them focussed on the content you approve of
- 4) Upload privately if chn want to upload, limit who can view!
- 5) Disable Comments no offensive comments





### TOP TIPS FOR STAYING SAFE

- 1) Explore the app/game/website together
- 2) Check the age rating of the game
- 3) Talk to your child about who they're talking to
- 4) Talk to your child about what they're sharing
- 5) Let your child know they can talk to you





Managing your devices: Parental Control

### WHAT ARE PARENTAL CONTROLS?

'Parental controls are the names for a group of settings that put you in control of what content your child can see. Combined with privacy settings these can help you protect your children from the things they shouldn't see or experience online.'

#### What do I need?

An iPhone or iPad device and account

#### Restrictions you can apply





In App purchasing



Media streaming



Parental control



Sharing location







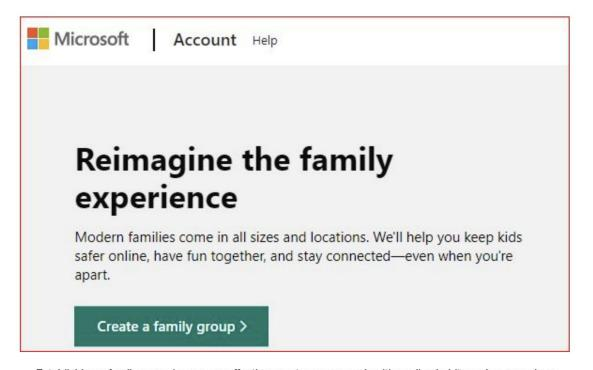
### GOOGLE FAMILIES (FAMILIES.GOOGLE)





### MICROSOFT FAMILY SAFE

#### https://account.microsoft.com/family/about



Establishing a family group is an easy, effective way to encourage healthy online habits and manage busy schedules. A family group is a set of individuals connected through the Microsoft Family Safety app on their Windows, Xbox, or mobile devices.



**Educating our Children** 

### GOOGLE'S INTERLAND





#### Be Internet Awesome

Find resources to help kids be safe, smart, and positive online explorers. Be Internet Awesome is a free resource that teaches kids the fundamentals of digital citizenship and safety.

Explore Be Internet Awesome 🗵

https://beinternetlegends.withgoogle.com/en\_uk/parents/

**AMAZING** 

### THINKUKNOW





4 - 7 year olds

8-10 year olds



### OWN-IT















#### Parents - help kids make the most of their lives online

Find out all about device safety for your child and help them to have positive experiences online. Whether they're getting a device for the first time, starting out on social media or making the leap to secondary school, we've got advice for you.



Should we be afraid of the games our kids play? Parents take on their children's favourite games



Parents chat about gaming fears and facts

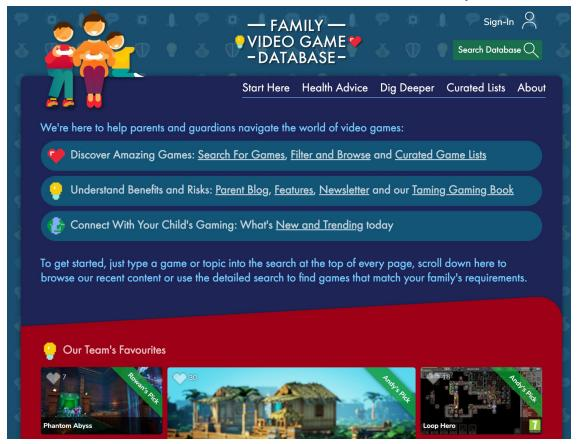


Can gaming be a positive influence on kids?



Giovanna Fletcher's five top tips to keep online gaming safe and happy for kids

### FOR THOSE WITH CHILDREN WHO ARE AVID GAMERS



### ONLINE SAFETY BOOKS

Lots of fantastic books available with online safety messages.

